

LP-GTR-N Series

- DC Pass Multi-Strike Design
- Replaceable Gas Tube
- Broadband Bidirectional Design
- Excellent IL/RL Performance Over the Entire Operating Frequency Band
- Fully Weatherized Housing
- Solid Brass Constuction for Durability and Long Life
- Includes Universal Right Angle Bracket Adaptor







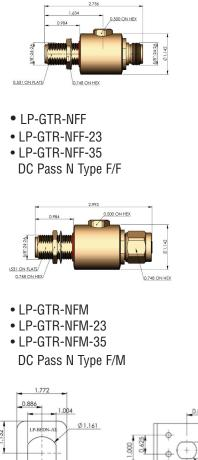
Lightning and Surge Protection for The 21st Century[™]

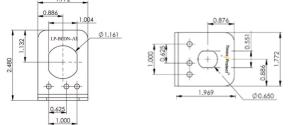
The **Times-Protect** LP-GTR-N series is an exceptional broadband DC pass design for lightning protection applications requiring DC power to be supplied to the electronics. Offering outstanding surge performance, the LP-GTR-N series is the perfect protection solution for distributed antenna systems, tower mounted amplifiers, GPS systems and other applications requiring DC pass circuitry. These devices exhibit outstanding RF performance with high surge current handling characteristics and cover a broad range of power handling requirements from 50 to 550 watts. Its fully weatherized housing meeting IP67 standard allows for outdoor as well as indoor installation. The N connector designs cover the entire frequency spectrum from DC through 3000MHz.

LP-GTR-N Series:

- LP-GTR-NFF
- (90Vdc/50W)
- LP-GTR-NFF-23 (230Vdc/210W)
- LP-GTR-NFF-35 (350Vdc/550W)
 N Female connectors on both sides bidirectional
- LP-GTR-NFM (90Vdc/50W)
- LP-GTR-NFM-23 (230Vdc/210W)
- LP-GTR-NFM-35 (350Vdc/550W)
- N Male connector on one side & N Female connector on the other side bidirectional

<u>Times-Protect</u>™





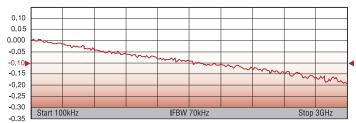
Universal Right Angle Bracket Adaptor

*All Dimensions shown in inches



Electrical Specifications					
Impedance		50 Ω			
Frequency Range		DC-3000 MHz			
VSWR/Return Loss		< 1.1:1 / <-26dB (DC-2800MHz)			
		< 1.13:1 / <-24dB (2800-3000MHz) < 0.1dB (DC-1000MHz)			
Insertion Loss		< 0.2dB (1000-3000Mhz)			
Maximum Surge Current		20kA multiple (8x20µs wave-form)			
Part Number: LP-GTR	NFF/NFM	NFF-23/NFM-23		NFF-35/NFM-35	
Impulse Sparkover	500V (1kV/µs)	700V (1kV/µs)		800V (1kV/µs)	
Turn on	90Vdc	230Vdc		350Vdc	
Average Power	50 Watts	210 Watts		550 Watts	
Protection Circuit	DC Pass				
Mechanical / Environmental Specifications					
Temp Range Storage/Operating		-40°C - +85°C			
Weatherization		IEC 60068 40/085/21 & IP67			
Thermal Shock		US MIL-STD 202, Meth.107,Cond.B			
Vibration		US MIL-STD 202, Meth.204,Cond.B			
Shock		US MIL-STD 202, Meth.213,Cond.I			
RoHS Compliant		Yes			
Wear/Mating Cycles		500 minir	500 minimum		
Recommended Coupling Nut Torque		7 to 10 lb-in			
Unit Weight		0.2kg/pc	\	0.44lb	
Material Specifications					
Component	Ma	Material		Plating	
Body	Brass		White Bronze		
Inner Conductor Mal			Silver		
Inner Conductor	Phosphor Bronze		Silver		
Washer	Brass		White Bronze		
Coupling Nut	Brass		White Bronze		
Insulator					
0-Ring	Silicone Rubber				

S21 TYPICAL INSERTION LOSS(dB)





World Headquarters: 358 Hall Avenue, Wallingford, CT 06492 • Tel: 203-949-8400, 1-800-867-2629 • Fax: 203-949-8423 International Sales: 4 School Brae, Dysart, Kirkcaldy, Fife, Scotland KY1 2XB UK • Tel: +44(0)1592655428 China Sales: No. 318 Yuan Shan Road, Shanghai 201108 China • Tel: 86-21-51761234 • Fax: 86-21-64424098 www.timesmicrowave.com